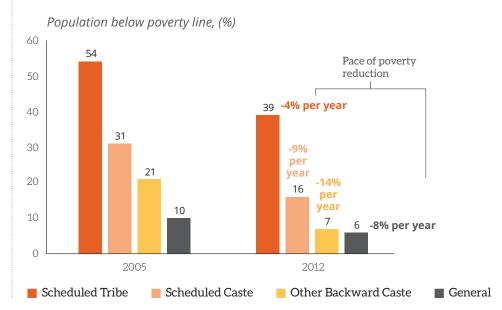
# Kerala

### Social Inclusion

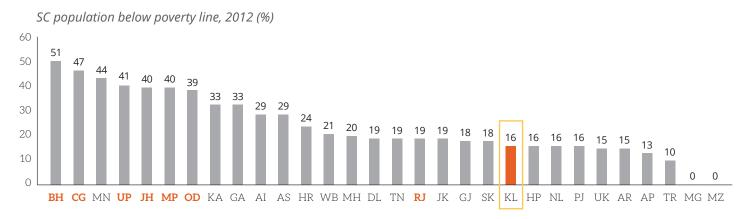
Some groups in Kerala have made more progress than others. The Scheduled Tribes and Scheduled Castes in particular stand out for higher levels of poverty. They also lag behind in schooling and access to salaried jobs. Moreover, while very few households in Kerala practice open defecation, this practice continues among most Scheduled Tribe and Scheduled Caste households. These groups also have lower access to drinking water than others in the state.

Households by Social Group, 2012 (%)		
	All India	Kerala
Scheduled Tribe	9	2
Scheduled Caste	19	9
Other Backward Caste	43	63
General	29	26

### There is higher poverty among the Scheduled Tribes and Scheduled Castes in Kerala



#### Poverty among the Scheduled Castes in Kerala is lower than in many other states



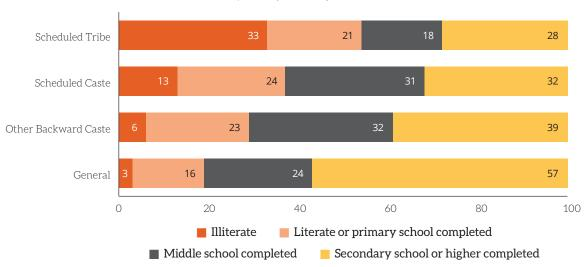
Low Income States are highlighted in orange, AI is All India.



# Kerala Social Inclusion

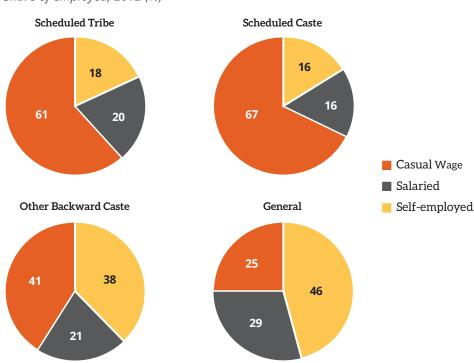
#### Stark contrast in schooling by social group in Kerala

Education attainment, 2012 (% adults)



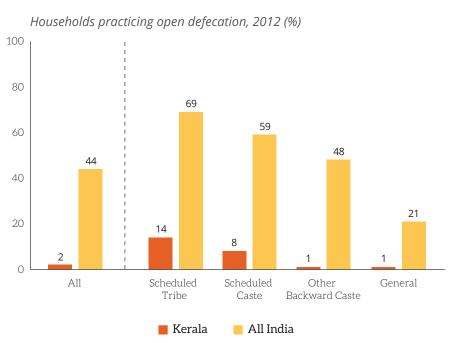
#### More casual wage jobs for the Scheduled Tribes and Scheduled Castes in Kerala

Share of employed, 2012 (%)



# Kerala Social Inclusion

## Some households belonging to the Scheduled Tribes and Scheduled Castes in Kerala practice open defecation



#### Lower access to drinking water for the Scheduled Tribes and Scheduled Castes in Kerala

