MALAYSIA GENDER LANDSCAPE

This briefing showcases the gender landscape in Malaysia on key indicators helpful for monitoring gender equality and designing effective policy interventions. Gender equality fosters productivity gains, minimizes losses in wealth, reduces poverty, boosts shared prosperity, and supports green, resilient, and inclusive development.

Click the measures below to explore the World Bank Gender Data Portal.

Compared to:	Base Year	Region
>10% Higher Value	7	
Equal/No Change	\rightarrow	
>10% Lower Value	7	
No Data		

		Country Performance					Peer Comparison			
		Baseline		Lat	Latest		Latest			
		Value	Year		Value	Year	EAP	ИМС	World	
Foundational Well-being: End Gender-Based Violence and Elevate	Human Ca	pital								
Proportion of women subjected to physical and/or sexual violence in the last 12 months (% of ever partnered women ages 15-49)		NA	NA		NA	NA	7.93	8.75	NA	
Women who were first married by 18 (% of women 20-24)		NA	NA		NA	NA	NA	NA	NA	
Learning poverty: Share of children at the end-of-primary age below minimum reading proficiency (%)	Female Male	NA NA	NA NA		<mark>34.4</mark> 49.8	2019 2019	47.5 51.4	14.2 17.2	50.0 53.7	
Lower secondary completion rate (% of relevant group)	Female Male	89.8 84.5	2011 2011	\rightarrow \rightarrow	84.6 81.6	2022 2022	96.6 93.0	91.7 89.6	77.0 76.3	
Female share of graduates from STEM programs, tertiary (%)		42.1	2011	7	34.2	2018	NA	NA	NA	
Adolescent fertility rate (births per 1,000 women 15-19)		14.1	2011	И	9.27	2021	20.2	28.2	42.5	
Maternal mortality ratio (modeled estimate per 100,000 live births)		24.0	2011	7	21.0	2020	74.0	61.0	223	
Contraceptive prevalence, any modern method (% of married women 15-49)		32.3	2004	\rightarrow	34.3	2014	70.2	71.6	55.7	
Fraction of children under 5 not stunted	Female Male	0.83 0.83	2010 2010	\rightarrow \rightarrow	0.79 0.79	2020 2020	NA NA	NA NA	NA NA	
Mortality from chronic vascular disease, cancer, diabetes or cardiorespiratory disease between 30 and 70 (%)	Female Male	15.0 21.9	2011 2011	\rightarrow \rightarrow	<mark>14.9</mark> 21.8	2019 2019	12.5 21.2	12.9 21.7	14.8 21.7	
Economic Participation: Expand and Enable Economic Opportunit	ies									
Labor force participation rate (% 15+)	Female Male	45.2 77.2	2011 2011		<mark>51.8</mark> 78.3	2022 2022	58.7 73.8	56.1 73.6	47.8 72.9	
Wage and salaried workers (% of employment)	Female Male	79.9 75.1	2011 2011	\rightarrow \rightarrow	74.2 75.9	2022 2022	54.8 56.3	58.5 58.6	53.1 51.3	
Employment in agriculture (% of employment)	Female Male	8.49 16.0	2011 2011	К К	5.81 12.6	2022 2022	19.5 25.8	16.6 23.1	25.6 26.9	
Share of youth not in education, employment or training (% of youth population)	Female Male	19.4 9.68	2011 2011	\rightarrow	10.6 9.91	2022 2022	NA NA	NA NA	NA NA	
Proportion of time spent on unpaid domestic and care work (% of 24 hour day)	Female Male	19.1 5.97	2003 2003		NA NA	NA NA	NA NA	NA NA	NA NA	
Age dependency ratio (% of working-age population)		48.0	2011	7	43.2	2022	47.3	46.8	55.2	
Financial institution account (% 15+)	Female Male	63.1 69.2	2011 2011	アフ	87.5 88.8	2021 2021	80.7 83.5	81.7 85.7	71.9 76.0	
Used a mobile phone or the internet to pay bills (% 15+)	Female Male	NA NA	NA NA		34.3 43.9	2021 2021	46.9 49.9	49.0 54.0	31.8 37.0	
Female share of employment in senior and middle management (%)		NA	NA		NA	NA	NA	NA	NA	
Leadership: Engage Women as Leaders Firms with female participation in ownership (% of firms)		13.1	2007	7	40.9	2019	45.7	34.7	33.3	
Proportion of seats held by women in national parliaments (%)		10.4	2011	7	13.6	2022	21.9	27.7	26.5	
Proportion of women in ministerial level positions (%)		6.70	2010	7	16.7	2022	14.7	21.2	22.8	
Women participating in decisions related to health care, purchases, and visiting family (% of women age 15-49)		NA	NA		NA	NA	NA	NA	NA	

Note: The East Asia and Pacific (EAP) region includes 37 countries (all income levels), as classified by The World Bank Group. Malaysia is an upper middle income (UMC) country, which includes 54 countries with a Gross National Income (GNI) per capita from \$4,466 to \$13,845 (calculated using the World Bank Atlas method). Data and definitions can be found on the <u>Gender Data Portal</u>. Data is as of March 17, 2024. Country Baseline provides a reference from 1990 to 2011. Latest Value shows the latest available value from 2012 onwards. The arrow icon represents country increases or decreases over 10 percent relative to the base year. Peer Comparison shows how Malaysia performs relative to its peers in the region, income group, and the world. Color coding represents values 10 percent above or below its peers in the region.

(*






ACCELERATE

EQUALITY

MALAYSIA GENDER LANDSCAPE

Women, Business and the Law in Malaysia

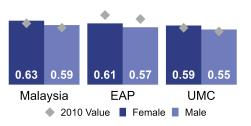
Women, Business and the Law (WBL) 2023 presents an index covering 190 economies, structured around the life cycle of a working woman. In total, 35 questions are scored across eight indicators. Malaysia scores 61 out of 100, while the regional average across East Asia and Pacific is 73.

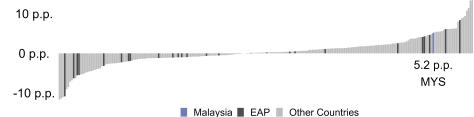


A Closer Look at Gender Equality in Malaysia

Despite some progress, gender gaps, gender-based violence, and disadvantageous social norms facing women and girls persist, and gains in human capital of women and girls remain untapped. Turning human capital investments into economic gains means addressing multiple barriers to women's economic empowerment, including improving their voice and agency.

Human Capital Index Score (0-1) Baseline compared to 2020 Change in Female Labor Force Participation 2012-2022 (p.p.) Ages 15+





— Unpacking the Numbers in Malaysia —

63 percent	26 points	6.4 times	1.3 times
A girl born today will be 63 percent as productive as if she enjoyed full education, health, and employment <u>(2020)</u>	Men and women have a 26 percentage point gap in labor force participation (2022)	Men hold 6.4 times as many seats in the national parliament as women (2022)	A man is 1.3 times as likely to have used a mobile phone or the internet to pay bills <u>(2021)</u>

LEARN MORE

The World Bank in Gender: This portal features the latest research, news, and events around gender equality in international development.

Women, Business and the Law: This portal includes reports, data, and news on the laws and regulations that affect women's economic opportunity.

World Bank Gender Strategy (2024-2030): The new Strategy puts forward the bold ambition to accelerate gender equality for a sustainable, resilient, and inclusive future.

<u>World Bank Gender Data Portal</u>: This open data tool shares the latest statistics and research to improve understanding and inform policy choices.

EAP Gender Innovation Lab: This page features policy research by the GIL, evaluating innovative solutions to close priority gender gaps in the region.





