

# Horticulture Development Project (P133703)

EUROPE AND CENTRAL ASIA | Uzbekistan | Agriculture Global Practice | IBRD/IDA | Investment Project Financing | FY 2014 | Seq No: 7 | ARCHIVED on 16-Oct-2017 | ISR29773 |

Implementing Agencies: Republic of Uzbekistan, Rural Restructuring Agency

## Key Dates

#### **Key Project Dates**

Bank Approval Date:12-Jun-2014 Planned Mid Term Review Date:04-Mar-2019 Original Closing Date:30-Jun-2021 Effectiveness Date:05-Oct-2015 Actual Mid-Term Review Date:--Revised Closing Date:30-Jun-2021

### **Project Development Objectives**

Project Development Objective (from Project Appraisal Document) The project development objective is to enhance the productivity and profitability of horticulture sector in the project area.

Has the Project Development Objective been changed since Board Approval of the Project Objective? No

# Components

#### Name

Agricultural Support Services:(Cost \$11.49 M)

Access to Credit:(Cost \$163.53 M)

Project Management:(Cost \$8.11 M)

### **Overall Ratings**

Name	Previous Rating	Current Rating
Progress towards achievement of PDO	<ul> <li>Moderately Satisfactory</li> </ul>	<ul> <li>Moderately Satisfactory</li> </ul>
Overall Implementation Progress (IP)	<ul> <li>Moderately Satisfactory</li> </ul>	Moderately Satisfactory
Overall Risk Rating		Moderate

### Implementation Status and Key Decisions





The Loan Agreement was signed on April 8, 2015, and project became effective on October 5, 2015. The progress towards achieving project development objectives moderately satisfactory. The project implementation has progressed well in the following areas: Component 1: A number of trainings for farmers and private enterprises were carried out (i) on the Integrated Pest Management by the RRA in cooperation with the Research Institute for Plant Protection using the project IBRD funds; and (ii) on the GlobalGAP (international certification for the primary production). Also, the project beneficiaries participated in the International Horticulture Development Fairs in Tashkent in 2016 where they presented their fresh and processed products and found new foreign partners. Component 2: 221 project beneficiaries received sub-loans from the Participating Financial Institutions (PFIs) for the fruit processing and packaging, cold storage, greenhouses, and intensive orchards.

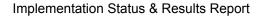




# Risks

# Systematic Operations Risk-rating Tool

Risk Category	Rating at Approval	Previous Rating	Current Rating
Political and Governance			Substantial
Macroeconomic			Substantial





Sector Strategies and Policies	 	Moderate
Technical Design of Project or Program	 	Moderate
Institutional Capacity for Implementation and Sustainability	 	Moderate
Fiduciary	 	Moderate
Environment and Social	 	Moderate
Stakeholders	 	Low
Other	 	Moderate
Overall	 	Moderate

### Results

### **Project Development Objective Indicators**

► Increase in overall farmer productivity (Percentage, Custom)					
	Baseline	Actual (Previous)	Actual (Current)	End Target	
Value	0.00	0.00	4.00	20.00	
Date	01-May-2014	20-Mar-2017	02-Oct-2017	30-Jun-2021	

► Increase in overall gross sales of farmers (Percentage, Custom)					
	Baseline	Actual (Previous)	Actual (Current)	End Target	
Value	0.00	0.00	5.00	20.00	
Date	01-May-2014	20-Mar-2017	02-Oct-2017	30-Jun-2021	

<ul> <li>Increase in overall gross sales of agribusinesses (Percentage, Custom)</li> </ul>					
	Baseline	Actual (Previous)	Actual (Current)	End Target	
Value	0.00	0.00	0.00	20.00	
Date	01-May-2014	20-Mar-2017	02-Oct-2017	30-Jun-2021	



► Change in aggregate portfolio lending by participating financial institutions to horticulture sector (Percentage, Custom)				
	Baseline	Actual (Previous)	Actual (Current)	End Target
Value	0.00	0.00	1.12	20.00
Date	01-May-2014	20-Mar-2017	02-Oct-2017	30-Jun-2021
Date	01-May-2014	20-Mar-2017	02-Oct-2017	30-Jun-2021

#### **Overall Comments**

#### **Intermediate Results Indicators**

► Portfolio at Risk - SME (Percentage, Custom)					
	Baseline	Actual (Previous)	Actual (Current)	End Target	
Value	0.00	0.00	0.00	5.00	
Date	01-May-2014	20-Mar-2017	02-Oct-2017	30-Jun-2021	

Percentage of project-supported institutions that are reporting on this indicator (Percentage, Custom Supplement)					
Baseline Actual (Previous) Actual (Current) End Target					
Value	0.00	0.00	0.00	100.00	



<ul> <li>Client days of training provided (number) (Number, Custom)</li> </ul>					
	Baseline	Actual (Previous)	Actual (Current)	End Target	
Value	0.00	0.00	0.00	9,600.00	
Date	01-May-2014	20-Mar-2017	02-Oct-2017	30-Jun-2021	

Client days of training provided - Female (number) (Number, Custom Breakdown)					
	Baseline	Actual (Previous)	Actual (Current)	End Target	
Value	0.00	0.00	0.00	1,920.00	
Date	01-May-2014	20-Mar-2017	02-Oct-2017	30-Jun-2021	

► Farmers and traders trained in real-time information on markets and pricing on horticulture products (Number, Custom)				
	Baseline	Actual (Previous)	Actual (Current)	End Target
Value	0.00	0.00	0.00	4,000.00
Date	01-May-2014	20-Mar-2017	02-Oct-2017	30-Jun-2021

⊿ of which women (Number, Custom Breakdown)					
	Baseline	Actual (Previous)	Actual (Current)	End Target	
Value	0.00	0.00	0.00	400.00	
Date	01-May-2014	20-Mar-2017	02-Oct-2017	30-Jun-2021	



Introduction of new horticultur	e crop/crop varieties (Numb	per, Custom)		
	Baseline	Actual (Previous)	Actual (Current)	End Target
Value	0.00	0.00	17.00	12.00
Date	01-May-2014	20-Mar-2017	02-Oct-2017	30-Jun-2021

<ul> <li>Horticulture crops for white</li> </ul>	ch pest and diseases mappir	ng completed at the regional	level (Number, Custom	n)
	Baseline	Actual (Previous)	Actual (Current)	End Target
Value	0.00	0.00	0.00	20.00
Date	01-May-2014	20-Mar-2017	02-Oct-2017	30-Jun-2021

<ul> <li>Technologies demonstration</li> </ul>	ated in the project areas (num	ber) (Number, Custom)		
	Baseline	Actual (Previous)	Actual (Current)	End Target
Value	0.00	0.00	0.00	20.00
Date	01-May-2014	20-Mar-2017	02-Oct-2017	30-Jun-2021

<ul> <li>Targeted clients satisfied with agricultural services (percentage) (Percentage, Custom)</li> </ul>				
	Baseline	Actual (Previous)	Actual (Current)	End Target
Value	0.00	0.00	0.00	70.00
Date	01-May-2014	20-Mar-2017	02-Oct-2017	30-Jun-2021



Targeted clients satisfied with agricultural services - male (number) (Number, Custom Supplement)					
	Baseline	Actual (Previous)	Actual (Current)	End Target	
Value	0.00	0.00	0.00	70.00	

▲ Targeted clients satisfied with agricultural services - female (number) (Number, Custom Supplement)				
	Baseline	Actual (Previous)	Actual (Current)	End Target
Value	0.00	0.00	0.00	70.00

▲ Targeted clients- male (number) (Number, Custom Supplement)					
	Baseline	Actual (Previous)	Actual (Current)	End Target	
Value	0.00	0.00	0.00	70.00	

▲ Targeted clients – female (number) (Number, Custom Supplement)					
	Baseline	Actual (Previous)	Actual (Current)	End Target	
Value	0.00	0.00	0.00	70.00	

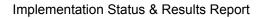


Number of studies of new mark	kets for horticulture crops un	dertaken (Number, Cus	tom)	
	Baseline	Actual (Previous)	Actual (Current)	End Target
Value	0.00	0.00	0.00	5.00
Date	01-May-2014	20-Mar-2017	02-Oct-2017	30-Jun-2021

► PFIs staff trained and supporting investments in horticulture sector (cumulative values) (Number, Custom)				
	Baseline	Actual (Previous)	Actual (Current)	End Target
Value	0.00	0.00	0.00	250.00
Date	01-May-2014	20-Mar-2017	02-Oct-2017	30-Jun-2021

<ul> <li>Sub- financings appraised and approved under credit line (Number, Custom)</li> </ul>				
	Baseline	Actual (Previous)	Actual (Current)	End Target
Value	0.00	183.00	221.00	600.00
Date	01-May-2014	20-Mar-2017	02-Oct-2017	30-Jun-2021

✓ of which women (Number, Custom Breakdown)							
	Baseline	Actual (Previous)	Actual (Current)	End Target			
Value	0.00	0.00	0.00	60.00			
Date	01-May-2014	20-Mar-2017	20-Mar-2017	30-Jun-2021			





► Volume of Bank Support: Lines of Credit - SME (Amount(USD), Custom)							
	Baseline	Actual (Previous)	Actual (Current)	End Target			
Value	0.00	113.00	132.00	135.00			
Date	01-May-2014	20-Mar-2017	02-Oct-2017	30-Jun-2021			

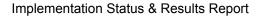
► Farmers and traders accessing project supported cold-storage, packaging and marketing, production and value addition
facilities (Number, Custom)

	Baseline	Actual (Previous)	Actual (Current)	End Target
Value	0.00	21.00	21.00	4,000.00
Date	01-May-2014	20-Mar-2017	02-Oct-2017	30-Jun-2021

► Well-staffed national project coordination/management team in place (Yes/No, Custom)						
	Baseline	Actual (Previous)	Actual (Current)	End Target		
Value	Y	Y	Y	Y		
Date	01-May-2014	20-Mar-2017	02-Oct-2017	30-Jun-2021		

<ul> <li>Monitoring and evaluation (Yes/No, Custom)</li> </ul>	n system used by MAWR and	d RRA for assessing project	performance and guidir	ng project adjustment
	Baseline	Actual (Previous)	Actual (Current)	End Target
Value	Ν	Y	Y	Υ
Date	01-May-2014	20-Mar-2017	02-Oct-2017	30-Jun-2021

#### **Overall Comments**



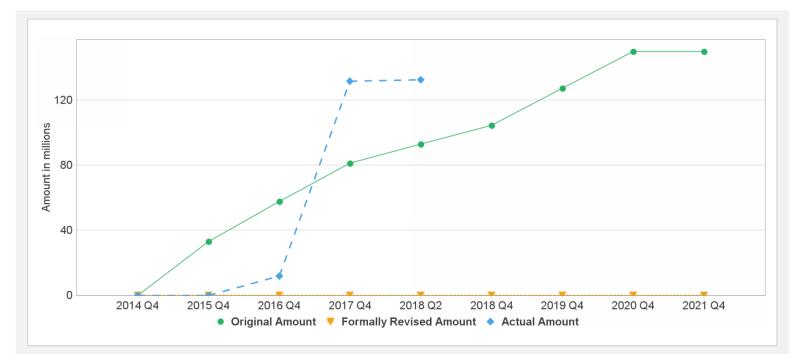


### **Data on Financial Performance**

#### **Disbursements (by loan)**

Project	Loan/Credit/TF	Status	Currency	Original	Revised	Cancelled	Disbursed	Undisbursed	Disbu	ursed
P133703	IBRD-83930	Effective	USD	150.00	150.00	0.00	132.96	17.04		89%
Key Dates	s (by loan)									
-										
Project	Loan/Credit/TF	Status	Approval Dat	e Signir	ng Date E	Effectiveness D	ate Orig. (	Closing Date	Rev. Closing Date	e

#### **Cumulative Disbursements**



### **Restructuring History**

Level 2 Approved on 29-Jul-2016 ,Level 2 Approved on 13-Sep-2017

# **Related Project(s)**



P164226-Additional Financing - Horticulture Development Project